PDA Training Course Extractables & Leachables 19-20 October 2023

Extractable & Leachable Considerations for Small Volume Parenteral Applications

Dr. Piet Christiaens









Content

- 1. Regulatory Expectations for SVP Brief Recap
- 2. Rubbers an Introduction
- 3. Rubber *Oligomers* Toxicity & Reactivity
- 4. Glass & Glass related Issues
- 5. Other Materials used in Small Volume Parenteral C/C Manufacturing
- 6. Main SVP containers: E/L considerations
 - Vials Lyo vials
 - Prefilled syringes
 - Cartridges





Regulatory Expectations for Small Volume
 Parenterals – Brief Recap





1. Regulatory Expectations - US



LYO

Ranking the Packaging Concerns

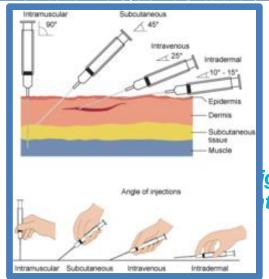
LIQUID SVP's

Solutions

Examples of PASKAGING CONCERNS for Common Classes of Drug Products Degree of Concern Likelihood of Packaging Components - Dosage Form Associated with Interactions the Route of Medium High Low Administration Sterile Powders and Inhalation Aerosols and Injections and Injectable, Highest Powders for Injection Suspensions; Inhalation Sprays Solutions Inhalation Powders Transdermal Ointments Ophthalmic Solutions and High and Patches Suspensions: Masal Aerosols and Sprays Topical Solutions and Oral Tablets and Oral Low Suspensions, Topical and (Hard and Soft Gelatin) Lingual Aerosols, Oral Capsules: Topical Suspensions and Powders; Oral Powders

iginally Included into the FDA (Draft) Guidance for Industry (1999): tainer/Closure systems for Packaging Human Drugs and Biologics"

100% Absorption/Bioavailability in Human Body **Distribution** via Systemic Circulation.






LYC



1. Regulatory Expectations - US



Remark:

- the "Medium" <u>Likelihood of Packaging DP Interaction</u> for <u>Liquid SVP's</u> is mainly based upon the <u>observation that most Parenteral DP are Aqueous Based</u>. For <u>Non-aqueous</u> based drug products: more <u>caution</u> is needed!
- The "Low" <u>Likelihood of Packaging DP Interaction</u> for LYO SVP's is mainly based upon the observation that:
 - 1. the interaction between a solid (Lyo cake) a material (eg rubber) is limited
 - 2. AND, there is *limited direct contact* between Lyo cake and Rubber closure
 - However the Mechanism of interaction for a LYO Cake and its MoC may not need always a direct contact.
 - BE CAREFUL when "rationalizing" a LYO application as being Non Critical!!!





1. Regulatory Expectations - US

Recent "Informal" Communications from the FDA



https://www.youtube.com/watch?v=mol X2zQeig

Video of **Dan Mellon** (FDA - CDER)

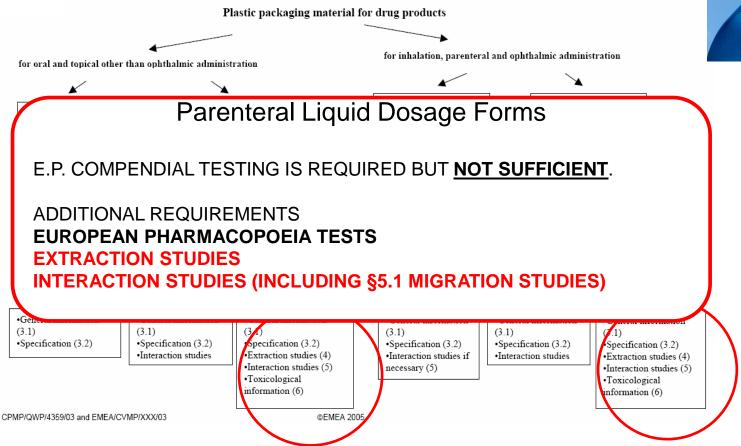
- 1. Identify Leachable Compounds above the Qualification Threshold (QT)
- 2. The use of Inappropriate Threshold Levels
- Inadequate Sensitivity of the Detection Methods for Leachables (AET>LOQ)
- 4. Inadequate Stability Data to **Examine Trends** in Leachables
- Inadequate toxicology justification to support a Permitted Daily Exposure (PDE)
- 6. Inadequate descriptions of how Extractables Data were used to design Leachables assessments
- 7. Inadequate correlations between Extractables & Leachables





1. Regulatory – EU – Plastic Immediate Packaging Materials (2005)

Going through the decision tree: liquid dosage forms – high requirements







Supported by Datwyler





What is rubber?

An elastic material A compounded material

- Basis of a rubber → polymer → elastomer
- Elasticity via crosslinking (curing, vulcanising) the elastomer
- Additional ingredients to "tune" the rubber





Rubber = Compounded Material of:

1. Elastomer

- 2. Filler
- 3. Cure system
- 4. Pigment
- 5. Other ingredients







BASE COMPOSITION

PHYSICAL / CHEMICAL PROPERTIES

PRODUCT PERFORMANCE & APPLICATION

e.g.

Elastomer type

Filler

Additives

e.g.

E&L profile

Hardness

Compression set

Tensile strength

e.g.

Drug Compatibility

Container Closure Integrity

Gamma/Steam Resistance

Fragmentation

Gliding Curve





Rubber = Compounded material of:

1. Elastomer

- 2. Filler
- 3. Cure system
- 4. Pigment
- 5. Other ingredients







Elastomer

- Halobutyl (BromoButyl, ChloroButyl)
 - Bromobutyl and Chlorobutyl Elastomers predominantly used in SVP rubber components
 - Cleanest curing system
 - Lowest permeability
 - High resistance to ageing

$$\begin{array}{c} \text{CH}_{3} \\ \text{CH}_{2} - \overset{\text{C}}{\overset{\text{C}}}{\overset{\text{C}}{\overset{\text{C}}{\overset{\text{C}}}{\overset{\text{C}}{\overset{\text{C}}{\overset{\text{C}}{\overset{\text{C}}{\overset{\text{C}}{\overset{\text{C}}{\overset{\text{C}}{\overset{\text{C}}{\overset{\text{C}}{\overset{\text{C}}{\overset{\text{C}}{\overset{\text{C}}}{\overset{\text{C}}{\overset{C}}{\overset{\text{C}}}{\overset{\text{C}}{\overset{C}}}{\overset{C}}{\overset{C}}{\overset{C}}{\overset{C}}{\overset{C}}}{\overset{C}}{\overset{C}}{\overset{C}}{\overset{C}}}{\overset{C}}{\overset{C}}{\overset{C}}{\overset{C}}{\overset{C}}}{\overset{C}}{\overset{C}}{\overset{C}}{\overset{C}}{\overset{C}}{\overset{C}}{\overset{C}}{\overset{C}}}{\overset{C}}{\overset{C}}{\overset{C}}{\overset{C}}{\overset{C}}}{\overset{C}}{\overset{C}}{\overset{C}}{\overset{C}}}{\overset{C}}}{\overset{C}}{\overset{C}}{\overset{C}}{\overset{C}}}{\overset{C}}}{\overset{C}}{\overset{C}}{\overset{C}}{\overset{C}}}}{\overset{C}}}{\overset{C}}{\overset{C}}{\overset{C}}{\overset{C}}}{\overset{C}}}{\overset{C}}}{\overset{C}}{\overset{C}}{\overset{C}}}{\overset{C}}}{\overset{C}}}{\overset{C}}}{\overset{C}}{\overset{C}}}{\overset{C}}}{\overset{C}}}{\overset{C}}}{\overset{C}}{\overset{C}}}{\overset{C}}}{\overset{C}}{\overset{C}}}{\overset{C}}}{\overset{C}}}{\overset{C}}}{\overset{C}}{\overset{C}}}{\overset{C}}}{\overset{C}}}{\overset{C}}{\overset{C}}}{\overset{C}}}{\overset{C}}{\overset{C}}}{\overset{C}}}{\overset{C}}}{\overset{C}}}{\overset{C}}{\overset{C}}}{\overset{C}}{\overset{C}}}{\overset{C}}}{\overset{C}}}{\overset{C}}}{\overset{C}}{\overset{C}}}{\overset{C}}}{\overset{C}}}{\overset{C}}{\overset{C}}}{\overset{C}}{\overset{C}}}{\overset{C}}}{\overset{C}}}{\overset{C}}{\overset{C}}{\overset{C}}}{\overset{C}}}{\overset{C}}}{\overset{C}}}{\overset{C}}}{\overset{C}}}{\overset{C}}{\overset{C}}}{\overset{C}}}{\overset{C}}}{\overset{C}}}{\overset{C}}$$

Butyl

X =CI or Br

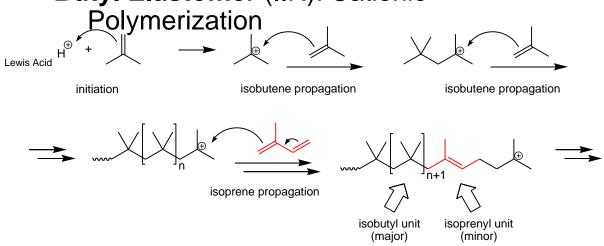
Halobutyl





Elastomer

Butyl Elastomer (IIR): Cationic



➤ Note: the Polymerization Starts with a Isobutene Unit (present in high excess!!)

o 98 – 99 mol% is isobutylene

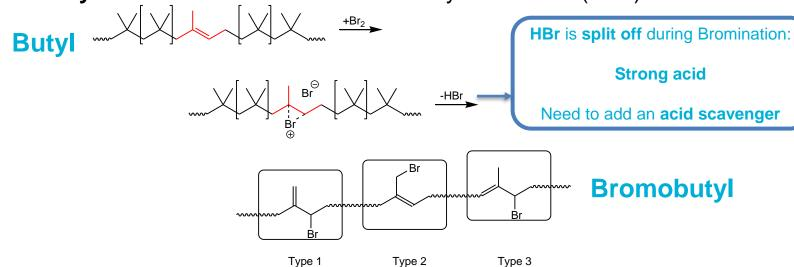
○ 1 – 2 mol% is isoprene





Elastomer

Bromobutyl Rubber: Bromination of the Butyl Elastomer (BIIR)



Bromination of the Backbone makes Elastomer more reactive in vulcanization/cross linking

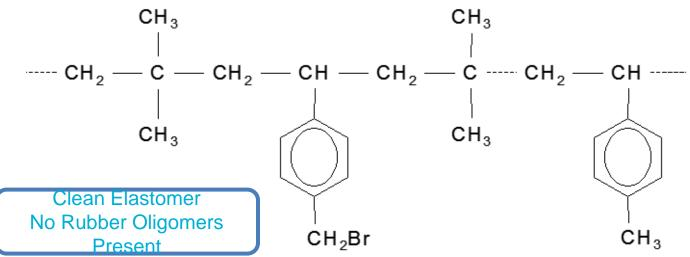
(BIIR has a relatively Low N° of double bonds in backbone)





Elastomer

Regular **butyl** still on the market, and also newer types like **BIMS** (*Brominated isobutylene para-methylstyrene*)







Elastomer

Natural rubber / Polyisoprene

- Natural rubber: latex allergy discussions
- Historically the oldest elastomer type
- Need complex curing systems
- Good elastic properties
- More affected by ageing/oxidation (N° of Double bonds!)
- Polyisoprene (Synthetic) replaces Natural rubber

Natural rubber

- **SBR** (styrene-butadiene rubber)
 - Random Copolymer
 - Intermediate permeability
 - Typically used for pre-assembled EtO sterilized components (e.g. Needle Shields)





Elastomer

• Nitrile rubber

- $\frac{\left(\begin{array}{c} H_2 \\ C \end{array}\right)}{\left(\begin{array}{c} H_2 \\ C \end{array}\right)} \left(\begin{array}{c} H_2 \\ C \end{array}\right) \left(\begin{array}{c}$
- Typically used for mineral oil based drugs
- Silicone rubber
 - High permeability
 - Typically not used for parenteral applications
- EPDM rubber
 - For niche applications





Rubber = Compounded material of:

1. Elastomer



- 3. Cure system
- 4. Pigment
- 5. Other ingredients







Filler

- Fillers give mechanical strength (stiffness) to a rubber
- Attributes physical properties to a rubber compound
 - More filler = Harder compound
 - → Better for **gliding** profile plungers
 - → Worse for stopper piercing (coring!)
- Inorganic fillers ('white compounds')
 - Aluminum silicate (clay)
 - Magnesium silicate (talc)
 - Silicate
 - [Calcium carbonate]
- Carbon black ('black compounds')
 - Undesired for cleanliness reasons
 - May be associated with PNA's





Rubber = Compounded material of:

1. Elastomer

- 2. Filler
- 3. Cure system
- 4. Pigment
- 5. Other ingredients







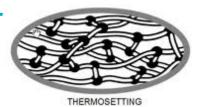
Curing System

Cure system:

- Introducing Elasticity: from elastomer to rubber
- Crosslinking agent
- Activator: gives the onset of vulcanization
- Accelerator: speeds up the vulcanization
 - Easily extractable organic molecules such as thiurams, sulfonamides, thiazoles, ...

Modern cure systems

- Aim at giving little extractables
- Historic cure systems
 - Use easily extractable organic accelerators



Crosslinked polymer chains





Curing System

Rubber Curing / Vulcanization:

Oldest Curing Sulfur (S₈) Vulcanization

Rubber crosslinking requires S-Donors, activators, accelerators
Activator: ZnO / Stearic acid





Curing System

Rubber Curing – Accelerators used in Older Curing Systems:

Cyclohexyl benzothiazole sulfenamide

$$\begin{array}{c|c} \mathsf{H_3C} & \overset{\mathsf{S}}{\underset{\mathsf{CH_3}}{\bigvee}} \mathsf{S-S} & \overset{\mathsf{S}}{\underset{\mathsf{CH_3}}{\bigvee}} \mathsf{CH_3} \end{array}$$

Tetramethylthiuram disulfide(TMTD)

$$\begin{array}{c|c} & & & & \\ & & & \\ & & & \\ & & & \\ & & & \\ & & & \\ & & \\ & & \\ & & \\ & & \\ & & \\ & & \\ & & \\ & & \\ & & \\ & & \\ & & \\ &$$

Zinc dimethyldithiocarbamate

Mercaptobenzothiazole disulfide

$$\bigcap_{\substack{N\\H}} \bigcap_{\substack{N\\H}} \bigcap_{\substack{N\\H}}$$

Diphenyl guanidine

Zinc dibutylphosphorodithiate

accelerators: known to lead to n-Nitrosamine



Curing System

ZnO as Activator Compound in Halobutyl-Rubbers:





Curing System

Phenol Sulfide Crosslink

Vultac Vulcanizing Agent for (Halobutyl) Elastomers

Bromide: good leaving group!

Bond Energy C-H 413 J/mol ⇔ C-Br 209 J/mol

Explains Br⁻ release from bromobutyl rubbers

Amyl Disulfide Polymer





Rubber = Compounded material of:

1. Elastomer

- 2. Filler
- 3. Cure system
- 4. Pigment
- 5. Other ingredients







Pigments

Inorganic pigments

- Titanium dioxide
- Traces of carbon black
- Oxides of iron

Organic pigments

- Avoided in modern compounds

Solvent Red

Solvent yellow 114

Cosmetic reasons – or-Differentiate different Strengths & Presentations

Solvent Green 03





Rubber = Compounded material of:

1. Elastomer

- 2. Filler
- 3. Cure system
- 4. Pigment
- 5. Other ingredients







Other Ingredients

Halobutyl polymer stabilizers

(neutralize HBr/HCl after halogenation & to prevent dehydrohalogenation during processing)

- Calcium stearate
- Epoxydized soybean oil

Anti-oxidants

- Already present in halobutyl elastomer
- Hindered phenol type anti-oxidants
- Additionally added to improve environmental stability (ageing)

Plasticizer, Waxes, Oil

(introduce softness, anti-"coring")

- High polymeric weight plasticizers, Paraffinic oil
- To tune a formulation (e.g. reduce coring)

Processing aids





THE COMPOSITION OF RUBBERS CAN BE VERY COMPLEX!!

RUBBER EXTRACTABLES: SUM OF

- 1. <u>Initial Ingredients</u> of the Rubber Formulation
- **2.** Impurities of these Ingredients (e.g. Residual Solvents, Oligomers in Elastomer, Halides in Halobutyl Rubber...)
- 3. Reaction/Degradation Products During the rubber Production (Milling, Calendaring, Molding)

Mixing of Blend




Milling

Calendar

Molding (Curing)



Molded Rubber stoppers







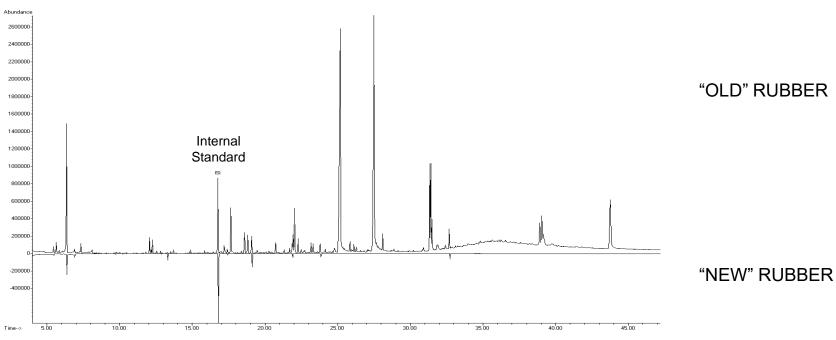
In general too many ingredients should be avoided: negative impact on E-profile

→ "what you don't put in, can't come out"





Difference in Extractable Results for an OLD vs NEW rubber (IPA Extract; GC/MS analysis)



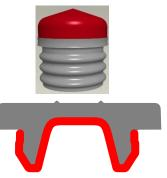




COATED RUBBERS

- Coated closures: significant improvement in E&L terms
- Key attribute: <u>barrier effect</u> from the fluoropolymer!
 - Simplified extractables profile
 - Improved **Drug Compatibility**

Film coating technology



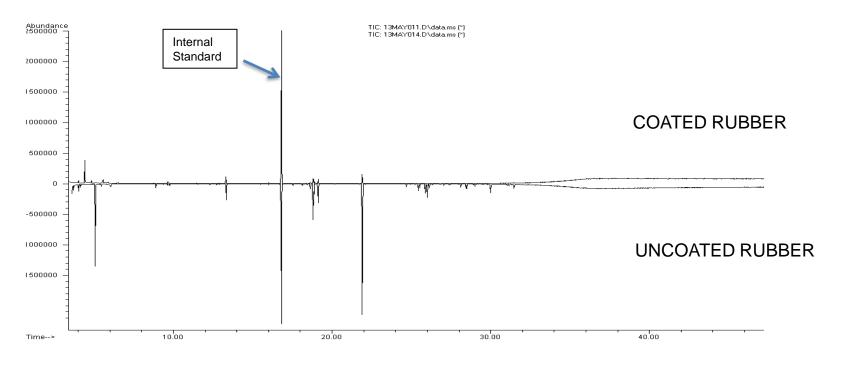
Spray coating technology







Difference in Extractable Results for a Coated vs Uncoated rubber, for the same rubber grade (IPA Extract; GC/MS analysis)







Number of Leachables from rubbers in SVPs is determined by:

- The Type of Rubber Formulation
- The **Number of Ingredients** in the Rubber
- Type of Ingredients (type of vulcanisation, type of AO, stabilizer....)
- Coated/Non-coated rubbers
- The Composition of the Medicinal Product (MP)
- The Type of Contact between the rubber and the MP (e.g. exposed surface area)
- The Storage Temperature
- The Storage Time (Expiration Date)









$C_{13}H_{24}$ and $C_{21}H_{40}$ Oligomers

$$H_3C$$
 H_3C
 H_3C

H₃C CH₃ CH₃

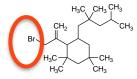
- Formed both during the Polymerization and the rubber curing at high temperatures
- Considered as
 - Cyclic aliphatic hydrocarbon compounds
 - One double bond
- No experimental data / Literature data is known about toxicity of these compounds
- Structure Activity Relationship Assessment (SAR): compound of low toxicity risk.





Halogenated Rubber Oligomers - Compounds of high concern

 $C_{13}H_{23}Br/C_{13}H_{23}CI$ and $C_{21}H_{39}Br/C_{21}H_{39}CI$ Oligomers



- Considered as
 - HALOGENATED Cyclic Aliphatic Hydrobarbon compounds (Allyl Halide)
 - Alkylating Agents
 - One double bond
- Structure Activity Relationship (SAR) Assessment:

CARCINOGENICITY IN HUMANS IS PLAUSIBLE

- As no experimental data / Literature data is known about the toxicity of these compounds, a lot of Pharma companies:
 - Rely on the result of a SAR assessment to perform a tox evaluation
 - » Conclude that these compounds are of High Concern





Lyophilized Drug Product B in a glass vial with a rubber stopper (without coating):

Excipients a.o.: Glycine

C21H39Br rubber oligomer source - leachable from a rubber stopper





Lyophilized Drug Product A in a glass vial with a rubber stopper (without coating):

Excipients a.o.: Polysorbate 20

C21H39Br rubber oligomer source - leachable from a rubber stopper

Fatty acids source – Polysorbate 20





Adduct Formation of an Small Molecule API with the $C_{13}H_{23}Br$ and $C_{21}H_{39}Br$ oligomers

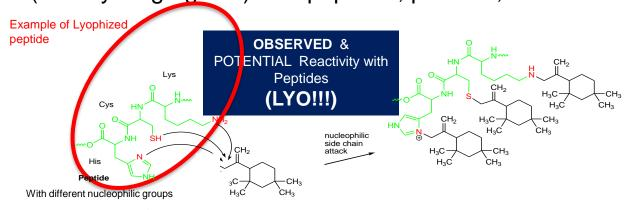
$$H_3C$$
 CH_2
 S
 N
 CH_3
 CH_3
 CH_3
 CH_3

$$H_3C$$
 H_3C CH_3 CH_2 CH_3 CH_3 CH_3 CH_3 CH_3 CH_3 CH_3 CH_3 CH_3 CH_3





Observed Reactivity of $C_{13}H_{23}Br$ and $C_{21}H_{39}Br$ (as alkyating agents) with peptides, proteins, and nucleic acids



Peptide with different nucleophilic functional groups





Guidance for Industry

Immunogenicity Assessment for Therapeutic Protein Products

U.S. Department of Health and Human Services Food and Drug Administration Center for Drug Evaluation and Research (CDER) Center for Biologics Evaluation and Research (CBER)

> August 2014 Clinical/Medical

Interactions between therapeutic protein products and the container closure may negatively affect product quality and immunogenicity. These interactions are more likely with prefilled syringes of therapeutic protein products. These syringes are composed of multiple surfaces and materials that interact with the therapeutic protein product over a prolonged time period and thus have the potential to alter product quality and immunogenicity. The following are other container closure considerations pertinent to immunogenicity:

"... Interactions are more likely with prefilled syringes of therapeutic protein products..."

"... Materials that interact with the therapeutic protein product over a prolonged time and thus have the potential to alter product quality and immunogenicity..."

FDA Guidance for Industry, 2014





4. Glass & Glass Related Issues *Vials, Prefilled Syringes, Cartridges*



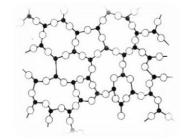


What is Glass?

An inorganic fused substance that has been cooled to a rigid condition without crystallization (e.g. Supercooled amorphous substance)

Why Glass as Packaging Material?

- Well-known material
- Transparent
- Heat resistant
- Good barrier properties: gas & vapour tight
- Chemically and physically (quite) inert.



J. Zuercher, ECA Course E/L, Prague 2010





Composition of Glass – Function of Ingredients

- SiO₂: Backbone structure
- CaO: Increasing hardness & Chemical resistance
- Al₂O₃: Increasing Chemical Resistance
- Na₂O & B₂O₃: Lowering the melting point
- Fe₂O₃, TiO₂: Amber Glass
- CuO: Blue Glass
- Mn³⁺: Violet Glass

J. Zuercher, ECA Course E/L, Prague 2010





Glass Types

Glass Type	General Description	Uses
ı	High resistant Borosilicate	Parenteral Preparations
II	Treated Soda-Lime	Acidic and Neutral Parenteral Preparations
III	Soda Lime	Not for Parenteral Preparations
NP	Soda-Lime	Oral / Topical





Glass Composition for different Glass Types:


Component	Type I (Borosilicate)	Type II, III, NP (Soda-Lime)
SiO ₂	70 - 73%	69 - 73%
B_2O_3	10%	0-1%
Na₂O	2 - 9%	13 - 14%
Al ₂ O ₃	6 - 7%	2 - 4%
ВаО	0,1 - 2,0%	0 - 2%
K ₂ O	1 - 2%	0 - 3%
CaO	0,7 - 1,0%	5 - 7%
MgO	0 - 0,5%	3 - 4%
ZnO	0 - 0,5%	-

"Soda - Lime"





Examples for Extractables / Leachables



- High heating during molding process leads to an increasing release of alkali
 ions from the glass surface => Delamination
- Heating promotes migration of alkali oxides within the silica matrix to the glass surface
- During the process, components of the heated glass vaporize and deposit on the surface
- Relevant for glass containers made from tubular glass (vials)
- Small volume containers are more impacted than larger containers





Parameters, impacting the Glass Leachables

- Filling Volume: smaller filling volumes show higher leachable concentrations
- Storage time: leachable concentrations increase over time
- Sterilization / Sterilization time: longer autoclaving cycles, higher concentrations
- Sterilization Temperature: higher temperatures, higher concentrations
- Type of contact solution:

[Si]: Lactic acid < acetic acid < ascorbic acid < malic acid < tartaric acid < oxalic acid < citric acid **Complexing agents**, such as EDTA may also impact the metal release from Glass

Impact of pH: higher pH, higher [Si] release.
 In general, more metals are leaching out of glass at pH>9

J. Zuercher, ECA Course E/L, Prague 2010





Risk of Glass Leachables

- Most observed Metal Leachables from Glass:
 Si and Na as MAJOR leachables, K, B, Ca & Al as MINOR LEA, Fe: traces
- Alkali release: pH shift of unbuffered solutions
- Silicon (Si) release:increased particle load, delamination!
- Aluminum release:
 Aluminum can accumulate in patients with reduced renal function, causing e.g. neurological diseases
- Potential Arsenic (As) release:
 glass can contain arsenic oxide (III) as a fining agent to improve glass tranparency.
 Arsenic is toxic!
- Release of metals, causing <u>precipitation</u> with some salts, present in the DP $Ba \Rightarrow BaSO_4$, $Al \Rightarrow Al(OH)_3$





How to (try to) prevent Glass Leaching

1. Chemical surface treatment

(NH₄)₂SO₄ is injected before annealing

$$(NH_4)_2SO_4 \rightarrow (NH_4) HSO_4 + NH_3$$


$$2Na^{+} + (NH_4)HSO_4 \rightarrow Na_2SO_4 + NH_3 + 2H^{+}$$

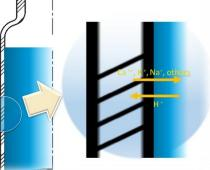
Afterwards, rinsing with Water to remove soluble NaSO₄ Result: lower pH shift because lower amounts of Na will leach





J. Zuercher, ECA Course E/L, Prague 2010










Glass as Barrel Material

TUNGSTEN RESIDUES – PREFILLED SYRINGES

- <u>Tungsten pin</u> used in the production of glass pre-filled syringes to open the syringe hub (cavity where staked needle is glued in)
- ➤ <u>Tungsten Oxide Residues</u> are known to cause <u>protein degradation</u> (protein oxidation causing aggregation)







Glass as Barrel Material

GLUE RESIDUES – PREFILLED SYRINGES

- Glue is used to glue in the staked needle into the PFS-system
- Prolonged contact with a drug product may release glue components

Target compounds may depend upon the glue used (through

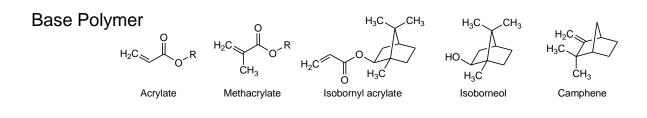
UV Curing)





Glass as Barrel Material – Related Compounds

GLUE RESIDUES



UV curing / activation



Glass as Barrel Material – Related Compounds

SILICONE OIL RESIDUES (strictly speaking: No Leachable)

- Silicone oil residues may denaturate proteins of form aggregates
- ➤ Glass surfaces are siliconized a.o. to reduce potential interactions with aqueous contact solutions
- ➤ Hydrophobic surface / <u>reduced wettability</u>
- Reduced alkali release
- > Silicone oil remainders become leachables

Less of an issue with Baked Silicone









1.Vials:











Vials

Liquid Drug Products

Reconstitution Solution



- If it is a GLASS VIAL with RUBBER CLOSURE: Sources of Impurities, coming from packaging:
 - Glass: Metals (may not be necessary to be studied in EXT Study, if glass composition is available, direct assessment in LEA study)
 - Rubber Closure:
 - ✓ Typically, higher migration when solution is in contact (inverted)
 - ✓ Migration will be determined by:
 - Solubility of leachables in Drug Product Solution
 - Potential Diffusion of Compounds through rubber, into solution
 - Temperature
 - √ VOC, SVOC and NVOC & some metals may cause a Safety Issue
 - ✓ VOC, SVOC, NVOC, Silicone Oil and some Metals may also be Reactive e.g. with reconstituted DP: also potential Performance & Quality Issue!
 - ✓ Also, lons may need to be "checked off"...





Lyo-Cake Vials



- Sources of impurities, coming from packaging
 - ➤ **Glass**: Metals (may not be necessary to be studied in EXT Study, if glass composition is available, direct assessment in LEA study)

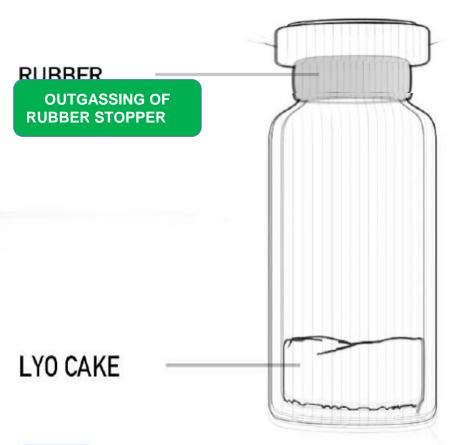
> Rubber Closure:

- ✓ No Direct Contact between DP and Closure (upright)
- ✓ HOWEVER: Release of Volatile (VOC) and Semi-Volatile (SVOC) Compounds from the Rubber Closure vial desorption and subsequent adsorbtion of compounds onto Lyo-Cake!
- ✓ Lyo-cake acts as adsorbent for VOC and SVOC compounds! Released Compounds are concentrated over time onto the Lyo Cake
- ✓ Regardless if vial is in upright or inverted position (contact / no contact with DP).
- ✓ VOC and SVOC may also be Reactive with DP: also potential Performance & Quality Issue!
- ✓ Also NVOC, Metals and lons need to be "checked off", because of short term contact with Reconstituted DP.





The Interaction Mechanism: During Long Term STORAGE of the LYO-Cake



Outgassing of rubbers is mainly an issue for:

- Volatile Organic Compounds
- Semi-Volatile Organic Compounds

LYO CAKE: EXTREMELY GOOD ADSORBENT

- · High Suface Area
- Extremely Dry



71

Rubber Stopper

OUTGASSING OF RUBBER STOPPER

The "Extent" of outgassing will also depend upon the Rubber Quality / Grade

Outgassing of rubbers is mainly an issue for:

- Volatile Organic Compounds
- Semi-Volatile Organic Compounds


LYO CAKE: EXTREMELY GOOD ADSORBENT

- High Suface Area
- Extremely Dry

ACCUMULATION OF VOC/SVOC LEACHABLES

- Over Shelf Life of the DP
- Potential Interactions (Reactive Leachables)

LYO CAKE



72

ADSORPTION ON LYO-CAKE SURFACE pda.org





The Interaction Mechanism: During RECONSTITUTION of the Lyophilized DP

RECONSTITUTION



SOLUBILIZATION

of adsorbed leachables in reconstitution solution

Mainly Volatile & Semi-Volatile Organic compounds (OUTGASSING)

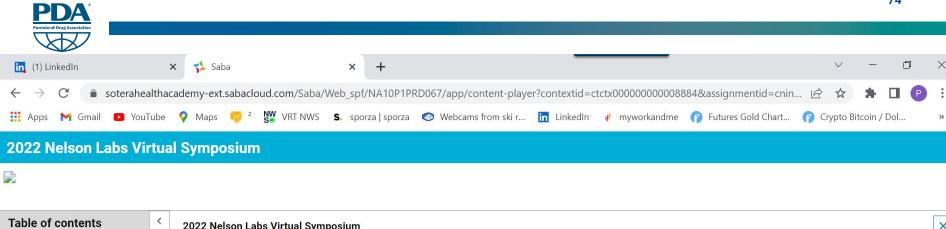


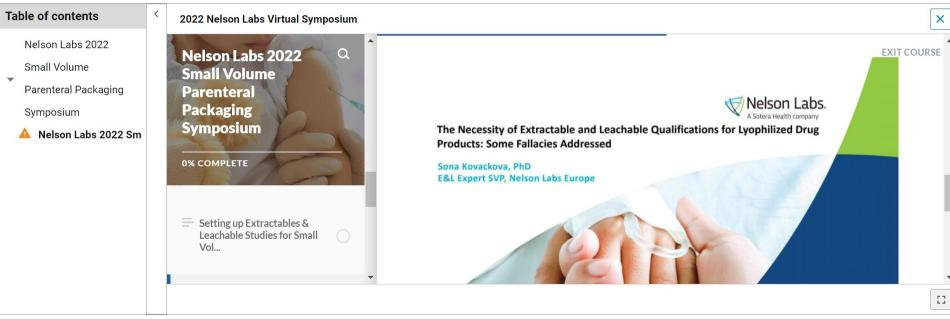
Reconstituted (Liquid) DP
Liquid Interaction with
Primary Packaging Components

Although **SHORT TERM** Contact, also Non-Volatile Compounds, Metals and Ions may be released

More information on E/L for Lyo-products can be found on the **Sotera Health Academy**







Contact the Academy for more information

🔴 9°C Zonnig 🔨 👣 👝 🗐 🦟 🕪 ENG 07:51



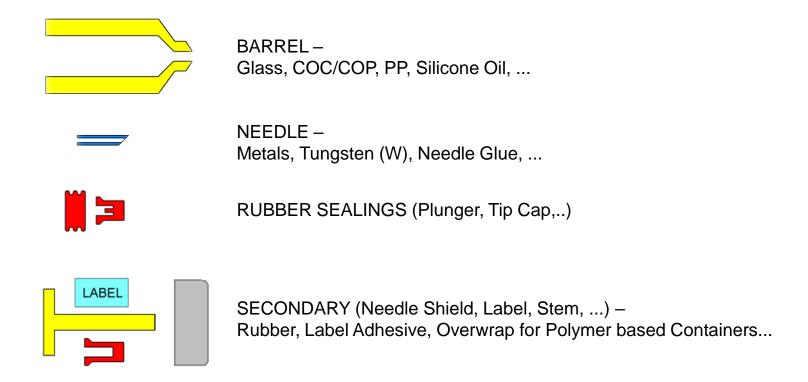


2. Pre-Filled Syringe:













Pre-Filled Syringes



- BARREL: Metals (may not be necessary to be studied in EXT Study, if glass composition is available, direct assessment in LEA study) Silicone Oil residues may cause protein aggregation
- Rubber Plunger (very similar to rubber stopper for vial):
 - ✓ Typically, higher migration when solution is in contact
 - ✓ Migration will be determined by:
 - Solubility of leachables in Drug Product Solution
 - Potential Diffusion of Compounds through rubber, into solution
 - Temperature
 - ✓ VOC, SVOC and NVOC may cause a safety issue
 - ✓ VOC, SVOC, NVOC, Silicone Oil and some Metals may also be Reactive with reconstituted DP: also potential Performance & Quality Issue!
 - ✓ Also, lons may need to be "checked off"...
 - ✓ Coated versus Non-Coated plungers





Pre-Filled Syringes



- GLUE for staked needle: Glue residues may for protein denaturation
- TUNGSTEN Residues: May cause protein aggregation
- NEEDLE SHIELD:
 - No Direct Contact between DP and Needle Shield
 - HOWEVER: Release of Volatile (VOC) and Semi-Volatile (SVOC)
 Compounds from the Needle shield into the content of the PFS is possible!
 - VOC and SVOC may also be Reactive with DP: also potential Performance & Quality Issue!
 - Typically No NVOC, Metals and Ions investigation is necessary for a Needle Shield.





6. Glass versus Polymer SVP-Containers

Concern for

Glass PFSPolymer PFS

Concern for - Glass PFS

Concern for – Glass PFS

Concern for - Glass PFS

Concern for - Polymer PFS

Concern for - Polymer PFS

(COATED) RUBBER

MONOMER REMAINDERS & POLYMER FRAGMENTS

FILLERS: Clay, Talc, Carbonates...

ANTIOXIDANTS: BHT, Irganox 1010, Irgafos 128, ...

CURING AGENTS: S,S-Donors, Phenol-Formaldehyde...

ACTIVATORS: ZnO / Stearic Acid ACCELERATORS:

Carbamates, Sulfenamides...

OTHERS: Pigments, Stabilizers, Release agents...

Piston / Needle Shield / Tip Cap NEEDLE GLUE

- POLYMER FRAGMENTS - UV CURING-ACTIVATORS

H_CC + 0, R

H

TUNGSTEN (W)

A Tungsten pin is used in the production of glass pre-filled syringes to keep the syringe hub open (cavity where the staked needle is glued in)

GLASS BARREL

Major: Silica (SiO₂)

Alkali (e.g. Na₂O)

Minor:

K (K₂O),

B (B₂O₃),

Ca (CaO),

AI (AI₂O₃)

Colored glass: Fe₂O₃,TiO₂,CuO, Mn³⁺

Sulfate (from dealkalization)

Silicone oil (provides lubricity

COC/COP/PP BARREL

POLYMER FRAGMENTS SOLVENTS

ANTIOXIDANTS: BHT, Irganox 1010,

...

ACID SCAVENGERS: Stearate,...

LUBRICANTS: FA Esters. ...

WAXES

SLIP ADDITIVES: Erucamide, Oleamide, ...

PLASTICIZERS

RELEASE AGENTS

PIGMENTS

Optional: Silicone Oil LABEL (ADHESIVE)

Permeable Plastic Materials (e.g. PP, ...)

INK and ADHESIVE constituents in a complex composition, but at low concentrations

POLYMER FRAGMENTS, SOLVENTS, PHOTO-INITIATORS, STABILIZERS, TACKIFIERS, ...

e.g. Acrylates, PVA, NR, Benzophenone, Irgacure 184, Irgacure 651, Irganox 1010, Dehydroabietic Acid, DCHP, TBPP, Siloxanes. ...

Potential Concern: SECONDARY PACKAGING



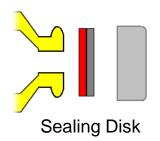
3. Cartridges







Cartridges





Sealing Disk:

- ✓ Typically, a sealing disk is a two-layered system.
- ✓ The inner layer has product contact (primary contact), should be the focus of the investigation
- ✓ "One Sided" extraction mimics the product contact, avoids contribution of the outer layer
- ✓ Complete Extraction of the 2 layered sealing disk can be considered as "Worst Case"
- ✓ Both approaches can be taken and have found regulatory acceptance





Cartridges



- BARREL: Metals (may not be necessary to be studied in EXT Study, if glass composition is available, direct assessment in LEA study) Silicone Oil residues may cause protein aggregation
- Cartridge Plunger (same as for PFS!):
 - ✓ Typically, higher migration when solution is in contact (inverted)
 - ✓ Migration will be determined by:
 - Solubility of leachables in Reconstitution Solution (typically inorganic aqueous solution (typically low solubility for most non-polar organic compounds)
 - Potential Diffusion of Compounds through rubber, into solution
 - Temperature
 - ✓ VOC, SVOC and NVOC may cause a safety issue
 - ✓ VOC, SVOC, NVOC, Silicone Oil and some Metals may also be **Reactive** with reconstituted DP: also potential Performance & Quality Issue!
 - ✓ Also, lons may need to be "checked off"...





Setting up an Extractable & Leachable Program: for Small Volume Parenterals

Focus on the Application

- Aqueous versus Non-Aqueous Drug Products
- Liquid versus Solid (<u>Lyo</u>) drug product
- Dosing Regimen (<u>frequency, volume</u>) determines
 AET level
 - Vaccine (e.g. once in a lifetime)
 - Life time treatment (e.g. Insulin cartridges)
- Both at the level of an Extraction Study & a Leachable Study
- Single Use Vial versus Multi Use Cartridge
- Biologics versus Small Molecule Drug Products

See presentations







Questions?



Dr. Piet Christiaens, Scientific Director - Nelson Labs Europe

e-mail: pchristiaens@nelsonlabs.com

Tel: +32 16 40 04 84

